

## 6CX200Nd/N

**COAXIAL TRANSDUCER** 

### **KEY FEATURES**

- High power handling: 400 / 80 W program power
- High sensitivity: 92 / 103 dB (1W / 1m) (LF / HF)
- 2" / 1,75" voice coil (LF/HF)
- Common neodymium magnet system design
- Weatherproof paper cone with Santoprene<sup>™</sup> surround
- CONEX spider

- Shorting cap for extended response
- Extended controlled displacement: X<sub>max</sub> ± 5,5 mm
- 26 mm peak-to-peak excursion before damage
- Excellent off-axis response
- 70° coverage horn for HF dispersion control





### TECHNICAL SPECIFICATIONS

Nominal diameter	165 mm 6,5 in		
Rated impedance (LF/HF)			8/8Ω
Minimum impedance (LF/HF)		5	5,4 / 5,0 Ω
Power capacity 1 (LF/HF)		200 /	40 W <sub>AES</sub>
Program power <sup>2</sup> (LF/HF)		4	00 / 80 W
Sensitivity (LF/HF <sup>3</sup> )	92 dB	1W /	1m @ Z <sub>N</sub>
	103 dB	1W /	1m @ Z <sub>N</sub>
Frequency range		65 - 2	20.000 Hz
Recom. HF crossover	2,5 kHz or higher (12 dB/oct min slope)		
Voice coil diameter (LF/HF)	50,8	mm	2 in
	44,4	mm	1,75 in
BI factor			10,5 N/A
Moving mass			0,016 kg
Voice coil length			14 mm
Air gap height			7 mm
X <sub>damage</sub> (peak to peak)			26 mm

### THIELE-SMALL PARAMETERS 4

Resonant frequency, f <sub>s</sub>	65 Hz
D.C. Voice coil resistance, R <sub>e</sub>	5,0 Ω
Mechanical Quality Factor, Q <sub>ms</sub>	3,9
Electrical Quality Factor, Q <sub>es</sub>	0,29
Total Quality Factor, Qts	0,27
Equivalent Air Volume to C <sub>ms</sub> , V <sub>as</sub>	9,4 I
Mechanical Compliance, C <sub>ms</sub>	366 $\mu$ m / N
Mechanical Resistance, R <sub>ms</sub>	1,7 kg / s
Efficiency, η <sub>0</sub>	0,9 %
Effective Surface Area, S <sub>d</sub>	0,0135 m <sup>2</sup>
Maximum Displacement, X <sub>max</sub> ⁵	5,5 mm
Displacement Volume, V <sub>d</sub>	69 cm <sup>3</sup>
Voice Coil Inductance, L <sub>e</sub>	0,24 mH

#### Notes

<sup>&</sup>lt;sup>1</sup> The power capaticty is determined according to AES2-1984 (r2003) standard.

<sup>&</sup>lt;sup>2</sup> Program power is defined as power capacity + 3 dB.

<sup>&</sup>lt;sup>3</sup> Sensitivity was measured at 1m distance, on axis, with 1W input, averaged in the range 1 - 7 kHz

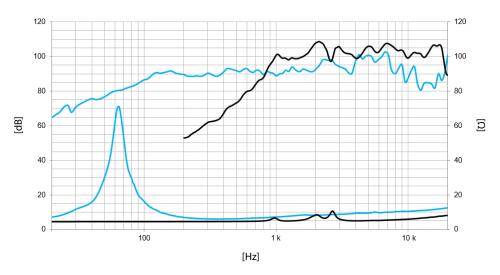
<sup>&</sup>lt;sup>4</sup> T-S parameters are measured after an exercise period using a preconditioning power test. The measurements are carried out with a velocity-current laser transducer and will reflect the long term parameters (once the loudspeaker has been working for a short period of time).

 $<sup>^{6}</sup>$  The X<sub>max</sub> is calculated as (L<sub>vc</sub> - H<sub>ag</sub>)/2 + (H<sub>ag</sub>/3,5), where L<sub>vc</sub> is the voice coil length and H<sub>ag</sub> is the air gap height.



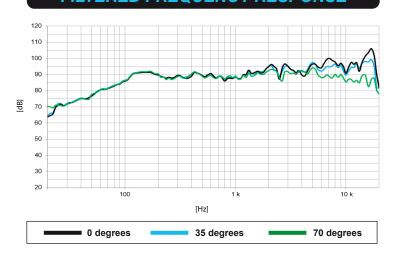
# 6CX200Nd/N

**COAXIAL TRANSDUCER** 



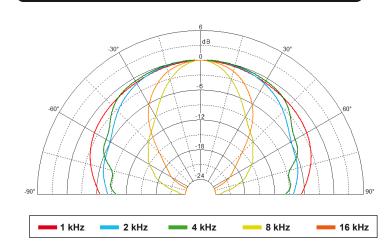
**Note:** Frequency response measured with loudspeaker standing on infinite baffle in anechoic chamber, 1W @ 1m

### FILTERED FREQUENCY RESPONSE



Note: Filtered frequency response measured with loudspeaker standing on infinite baffle in anechoic chamber, 1W @ 1m using filter FD-2CX

### **POLAR PATTERN**



### **MOUNTING INFORMATION**

Overall diameter	188 mm	7,4 in
Bolt circle diameter	172 mm	6,8 in
Baffle cutout diameter:		
- Front mount	145 mm	5,7 in
Depth	104 mm	4,1 in
Volume displaced by driver	0,55 I	0,02 ft <sup>3</sup>
Net weight	2,0 kg	4,4 lb
Shipping weight	2,2 kg	4,9 lb

### **DIMENSION DRAWING**

